

C620PRC
Power COOL-Pack
Bottom Intake

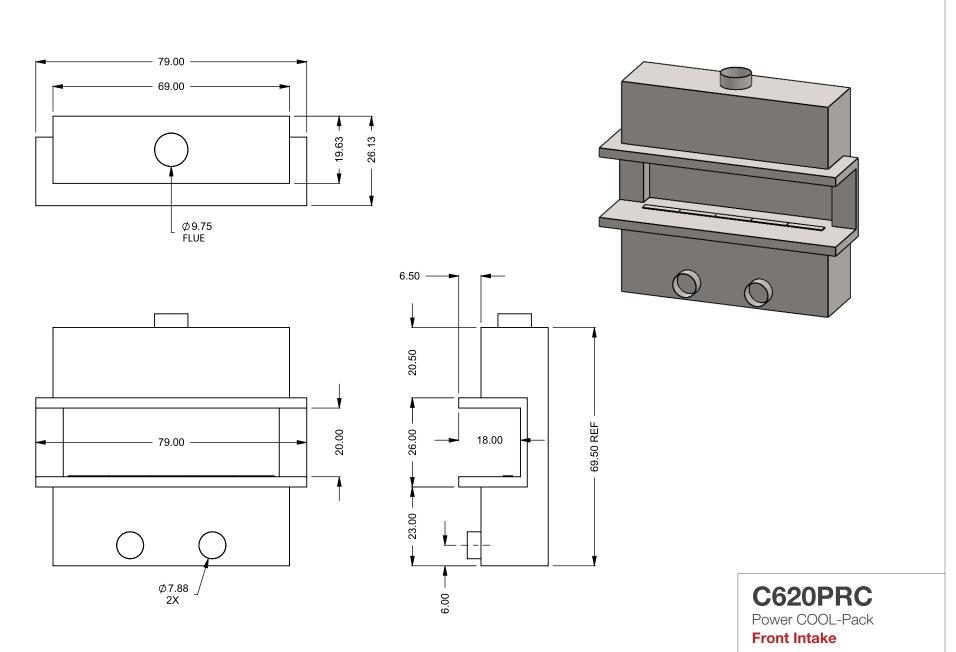
PRELIMINARY DRAWING ONLY

EXAMPLE C	ONFIGURATION	UNLESS OTHERWISE SPECIFIED	DATE
	IMERCIAL FIREPLACES ARE CUSTOM H PROJECT. THIS DRAWING IS FOR NLY.	DIMENSIONS ARE IN INCHES TOLERANCES: FRACTIONAL ± 1/8"	15/10/2020

the art of fireplaces
www.montigo.com

FLUE AND AIR INTAKE SIZES ARE SUBJECT TO CHANGE

DEPENDING ON VENT RUN.





MONTIGO COMMERCIAL FIREPLACES ARE CUSTOM
BUILT FOR EACH PROJECT. THIS DRAWING IS FOR
REFERENCE ONLY.

UNLESS OTHERWISE SPECIFIED

DATE

DIMENSIONS ARE IN INCHES
TOLERANCES: FRACTIONAL ± 1/8"

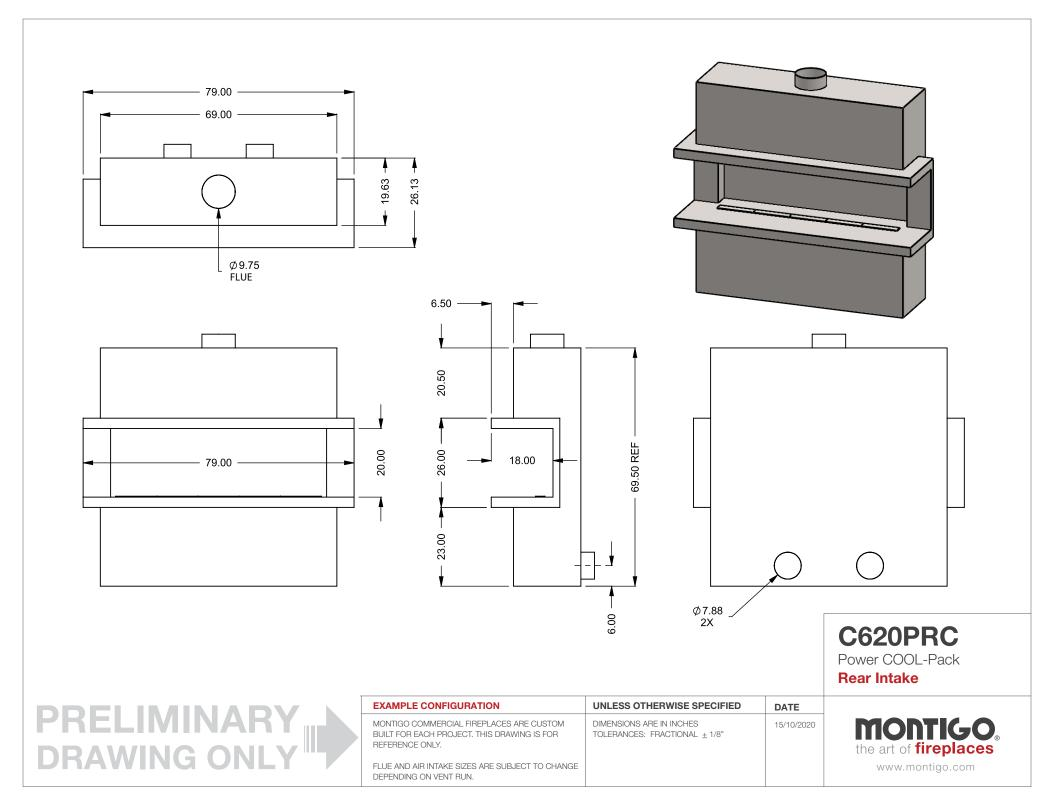
15/10/2020

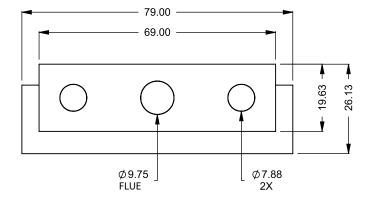
the art of fireplaces

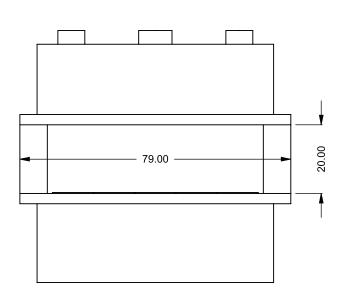
www.montigo.com

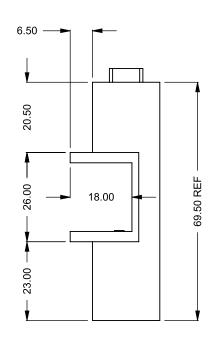
FLUE AND AIR INTAKE SIZES ARE SUBJECT TO CHANGE

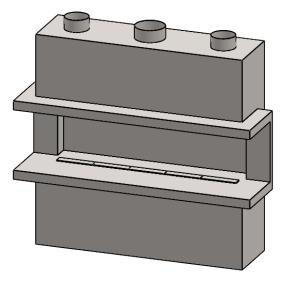
DEPENDING ON VENT RUN.











C620PRC
Power COOL-Pack
Top Intake

PRELIMINARY DRAWING ONLY

EXAMPLE CONFIGURATION	UNLESS OTHERWISE SPECIFIED	DATE
MONTIGO COMMERCIAL FIREPLACES ARE CUSTOM BUILT FOR EACH PROJECT. THIS DRAWING IS FOR REFERENCE ONLY.	DIMENSIONS ARE IN INCHES TOLERANCES: FRACTIONAL ± 1/8"	15/10/2020

the art of fireplaces

www.montigo.com

FLUE AND AIR INTAKE SIZES ARE SUBJECT TO CHANGE

DEPENDING ON VENT RUN.