

C720PFC
Power COOL-Pack
30D Bottom Intake

PRELIMINARY DRAWING ONLY

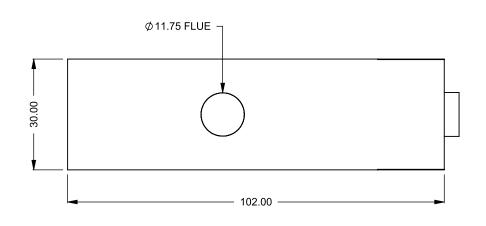
EXAMPLE CONFIGURATION	UNLESS OTHERWISE SPECIFIED	DATE
MONTIGO COMMERCIAL FIREPLACES ARE CUSTOM BUILT FOR EACH PROJECT. THIS DRAWING IS FOR REFERENCE ONLY.	DIMENSIONS ARE IN INCHES TOLERANCES: FRACTIONAL ± 1/8"	15/10/2020

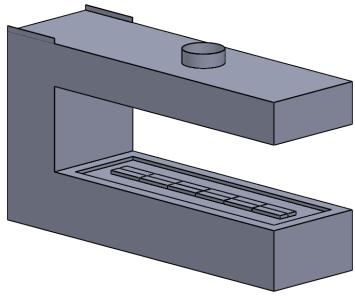
the art of fireplaces

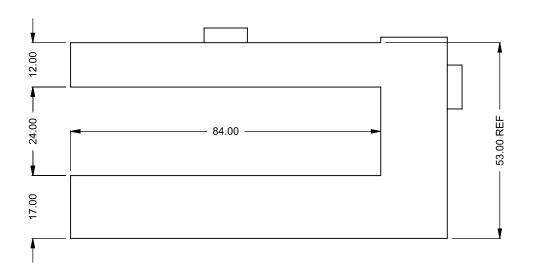
www.montigo.com

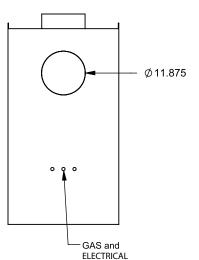
FLUE AND AIR INTAKE SIZES ARE SUBJECT TO CHANGE

DEPENDING ON VENT RUN.









C720PFC
Power COOL-Pack
30D Rear Intake



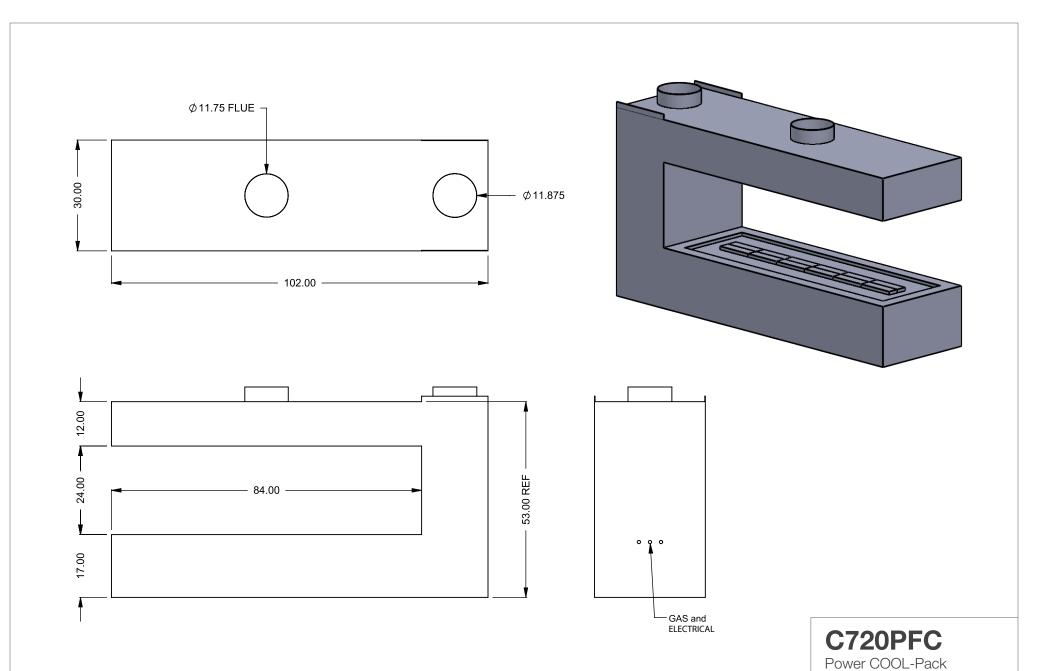
EXAMPLE CONFIGURATION	UNLESS OTHERWISE SPECIFIED	DATE
MONTIGO COMMERCIAL FIREPLACES ARE CUSTOM BUILT FOR EACH PROJECT. THIS DRAWING IS FOR REFERENCE ONLY.	DIMENSIONS ARE IN INCHES TOLERANCES: FRACTIONAL ± 1/8"	15/10/2020

the art of fireplaces

www.montigo.com

FLUE AND AIR INTAKE SIZES ARE SUBJECT TO CHANGE

DEPENDING ON VENT RUN.



PRELIMINARY DRAWING ONLY

EXAMPLE CONFIGURATION	UNLESS OTHERWISE SPECIFIED	DATE		
MONTIGO COMMERCIAL FIREPLACES ARE CUSTOM BUILT FOR EACH PROJECT. THIS DRAWING IS FOR REFERENCE ONLY.	DIMENSIONS ARE IN INCHES TOLERANCES: FRACTIONAL ± 1/8"	15/10/2020		

the art of fireplaces

www.montigo.com

30D Top Intake

FLUE AND AIR INTAKE SIZES ARE SUBJECT TO CHANGE

DEPENDING ON VENT RUN.