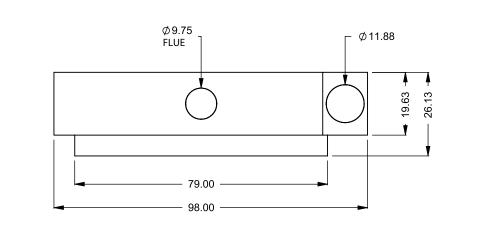
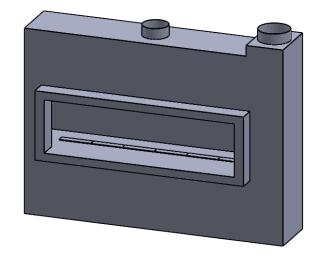
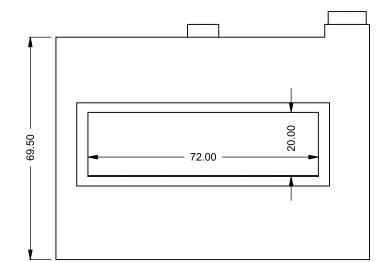


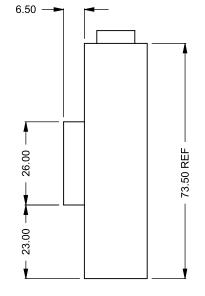
C620 Power COOL-Pack Top One Side Left Intake

				Top One Side Left Intake
	EXAMPLE CONFIGURATION	UNLESS OTHERWISE SPECIFIED	DATE	
PRELIMINARY	MONTIGO COMMERCIAL FIREPLACES ARE CUSTOM BUILT FOR EACH PROJECT. THIS DRAWING IS FOR REFERENCE ONLY.	DIMENSIONS ARE IN INCHES TOLERANCES: FRACTIONAL \pm 1/8"	15/10/2020	the art of fireplaces
DRAWING ONLY	FLUE AND AIR INTAKE SIZES ARE SUBJECT TO CHANGE DEPENDING ON VENT RUN.			www.montigo.com









UNLESS OTHERWISE SPECIFIED

DIMENSIONS ARE IN INCHES

TOLERANCES: FRACTIONAL ± 1/8"

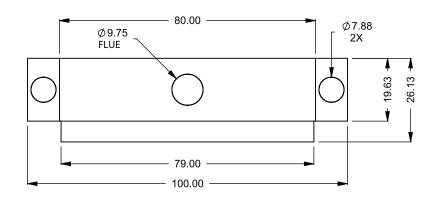
DATE

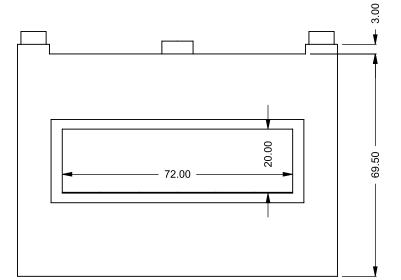
15/10/2020

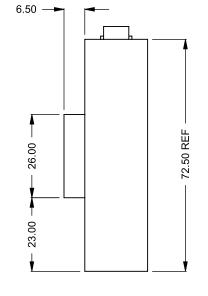
C620 Power COOL-Pack Top One Side Right Intake

	EXAMPLE CONFIGURATION
PRELIMINARY	MONTIGO COMMERCIAL FIREPLACES ARE CUSTOM BUILT FOR EACH PROJECT. THIS DRAWING IS FOR REFERENCE ONLY.
DRAWING ONLY	FLUE AND AIR INTAKE SIZES ARE SUBJECT TO CHANGE DEPENDING ON VENT RUN.

MON		
the art of f	irep	laces
www.mo	ntigo.	com







C620 Power COOL-Pack Top Dual Side Intake

PRELI	MIN /	\RY	
DRAWI	NG O	NLY	

EXAMPLE CONFIGURATION	UNLESS OTHERWISE SPECIFIED	DATE	
MONTIGO COMMERCIAL FIREPLACES ARE CUSTOM BUILT FOR EACH PROJECT. THIS DRAWING IS FOR REFERENCE ONLY.	DIMENSIONS ARE IN INCHES TOLERANCES: FRACTIONAL \pm 1/8"	15/10/2020	the art of fireplaces
FLUE AND AIR INTAKE SIZES ARE SUBJECT TO CHANGE DEPENDING ON VENT RUN.			www.montigo.com

