

C420CL
Power COOL-Pack
Bottom Intake

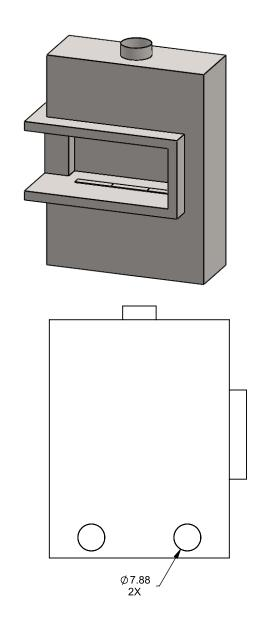
PRELIMINARY DRAWING ONLY

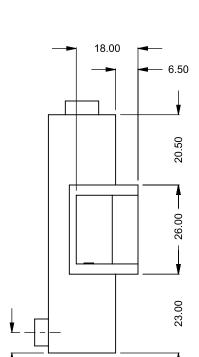
EXAMPLE CONFIGURATION	UNLESS OTHERWISE SPECIFIED	DATE
MONTIGO COMMERCIAL FIREPLACES ARE CUSTOM BUILT FOR EACH PROJECT. THIS DRAWING IS FOR REFERENCE ONLY	DIMENSIONS ARE IN INCHES TOLERANCES: FRACTIONAL ± 1/8"	15/10/2020

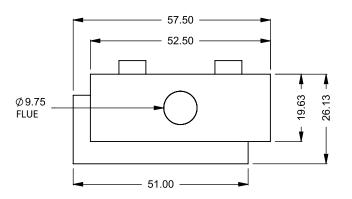
the art of fireplaces
www.montigo.com

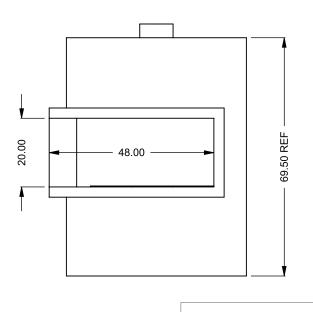
FLUE AND AIR INTAKE SIZES ARE SUBJECT TO CHANGE

DEPENDING ON VENT RUN.









C420CL
Power COOL-Pack
Rear Intake

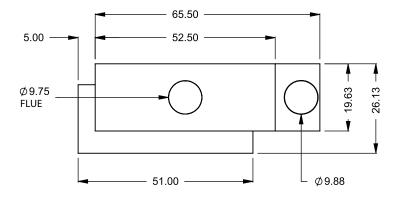
PRELIMINARY DRAWING ONLY

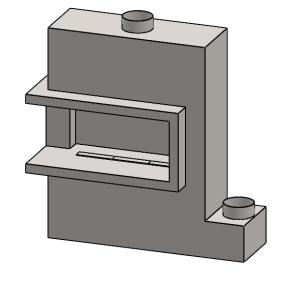
EXAMPLE CONFIGURATION	UNLESS OTHERWISE SPECIFIED	DATE
MONTIGO COMMERCIAL FIREPLACES ARE CUSTOM BUILT FOR EACH PROJECT. THIS DRAWING IS FOR	DIMENSIONS ARE IN INCHES TOLERANCES: FRACTIONAL ± 1/8"	15/10/2020

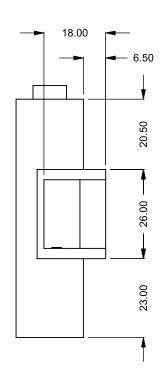
FLUE AND AIR INTAKE SIZES ARE SUBJECT TO CHANGE DEPENDING ON VENT RUN.

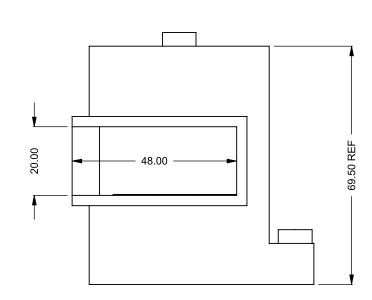
montido the art of fireplaces

www.montigo.com









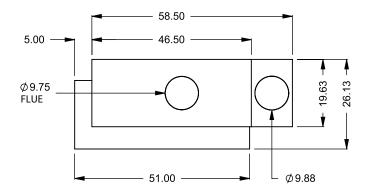
C420CL
Power COOL-Pack
One Side Right Intake

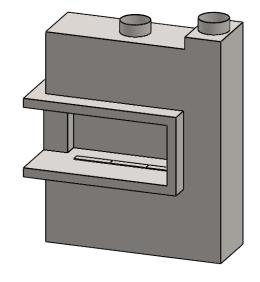
PRELIMINARY DRAWING ONLY

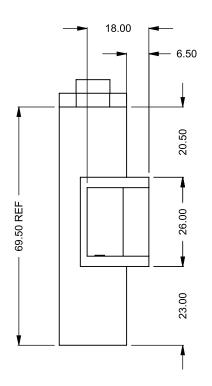
EXAMPLE CONFIGURATION	UNLESS OTHERWISE SPECIFIED	DATE
MONTIGO COMMERCIAL FIREPLACES ARE CUSTOM BUILT FOR EACH PROJECT. THIS DRAWING IS FOR REFERENCE ONLY	DIMENSIONS ARE IN INCHES TOLERANCES: FRACTIONAL ± 1/8"	15/10/2020

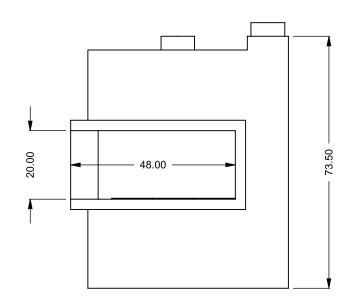
the art of **fireplaces**www.montigo.com

FLUE AND AIR INTAKE SIZES ARE SUBJECT TO CHANGE









C420CL

Power COOL-Pack

Top One Side Right Intake



EXAMPLE CONFIGURATION	UNLESS OTHERWISE SPECIFIED	DATE
MONTIGO COMMERCIAL FIREPLACES ARE CUSTOM BUILT FOR EACH PROJECT. THIS DRAWING IS FOR REFERENCE ONLY.	DIMENSIONS ARE IN INCHES TOLERANCES: FRACTIONAL ± 1/8"	15/10/2020

the art of fireplaces

www.montigo.com

FLUE AND AIR INTAKE SIZES ARE SUBJECT TO CHANGE

DEPENDING ON VENT RUN.