

C520PFC
Power COOL-Pack
30D Bottom Intake

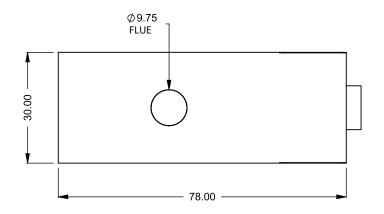
PRELIMINARY DRAWING ONLY

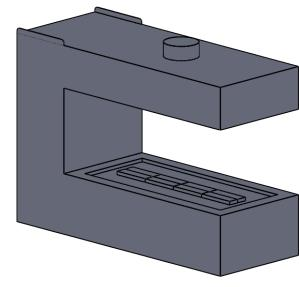
EXAMPLE CONFIGURATION	UNLESS OTHERWISE SPECIFIED	DATE
MONTIGO COMMERCIAL FIREPLACES ARE CUSTOM BUILT FOR EACH PROJECT. THIS DRAWING IS FOR REFERENCE ONLY.	DIMENSIONS ARE IN INCHES TOLERANCES: FRACTIONAL ± 1/8"	15/10/2020

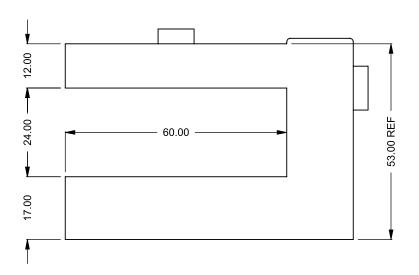


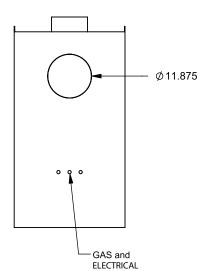
FLUE AND AIR INTAKE SIZES ARE SUBJECT TO CHANGE

DEPENDING ON VENT RUN.









C520PFC
Power COOL-Pack
30D Rear Intake

PRELIMINARY DRAWING ONLY

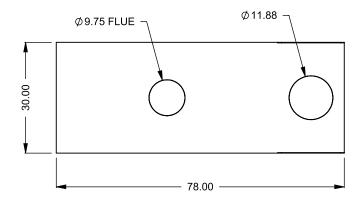
EXAMPLE CONFIGURATION	UNLESS OTHERWISE SPECIFIED	DATE
MONTIGO COMMERCIAL FIREPLACES ARE CUSTOM BUILT FOR EACH PROJECT. THIS DRAWING IS FOR REFERENCE ONLY.	DIMENSIONS ARE IN INCHES TOLERANCES: FRACTIONAL ± 1/8"	15/10/2020

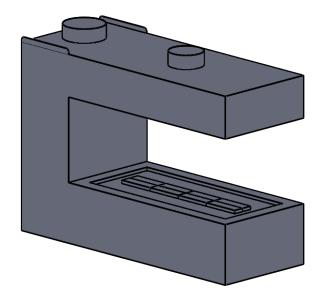
the art of fireplaces

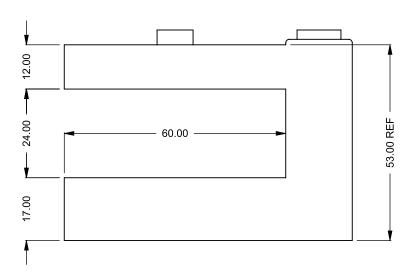
www.montigo.com

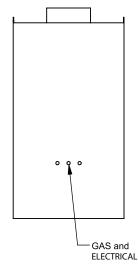
FLUE AND AIR INTAKE SIZES ARE SUBJECT TO CHANGE

DEPENDING ON VENT RUN.









C520PFC
Power COOL-Pack
30D Top Intake

PRELIMINARY DRAWING ONLY

EXAMPLE CONFIGURATION	UNLESS OTHERWISE SPECIFIED	DATE
MONTIGO COMMERCIAL FIREPLACES ARE CUSTOM BUILT FOR EACH PROJECT. THIS DRAWING IS FOR REFERENCE ONLY.	DIMENSIONS ARE IN INCHES TOLERANCES: FRACTIONAL ± 1/8"	15/10/2020

the art of fireplaces
www.montigo.com

FLUE AND AIR INTAKE SIZES ARE SUBJECT TO CHANGE

DEPENDING ON VENT RUN.