

C320PFC
Power COOL-Pack
24D Bottom Intake

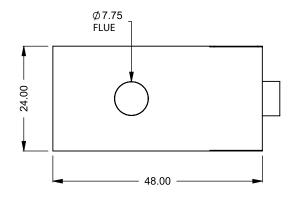
PRELIMINARY DRAWING ONLY

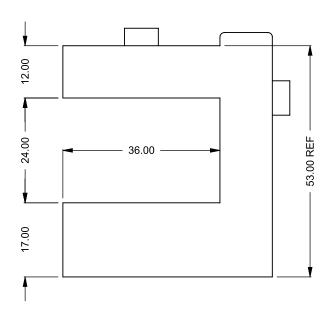
EXAMPLE CONFIGURATION	UNLESS OTHERWISE SPECIFIED	DATE
MONTIGO COMMERCIAL FIREPLACES ARE CUSTOM BUILT FOR EACH PROJECT. THIS DRAWING IS FOR REFERENCE ONLY.	DIMENSIONS ARE IN INCHES TOLERANCES: FRACTIONAL ± 1/8"	15/10/2020

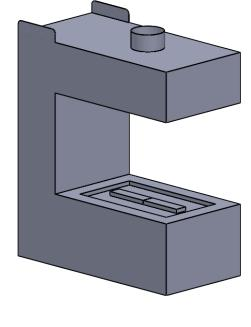
the art of fireplaces
www.montigo.com

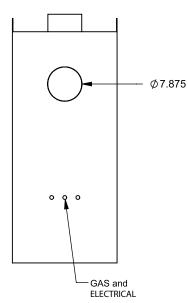
FLUE AND AIR INTAKE SIZES ARE SUBJECT TO CHANGE

DEPENDING ON VENT RUN.









C320PFC
Power COOL-Pack
24D Rear Intake

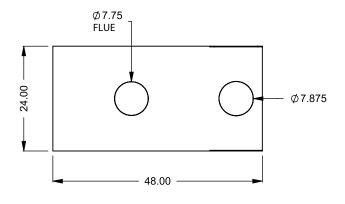


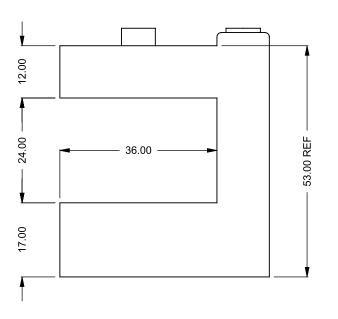
EXAMPLE CONFIGURATION	UNLESS OTHERWISE SPECIFIED	DATE
MONTIGO COMMERCIAL FIREPLACES ARE CUSTOM BUILT FOR EACH PROJECT. THIS DRAWING IS FOR REFERENCE ONLY.	DIMENSIONS ARE IN INCHES TOLERANCES: FRACTIONAL ± 1/8"	15/10/2020

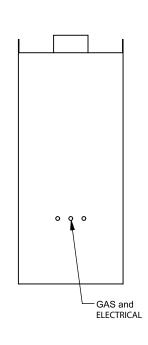


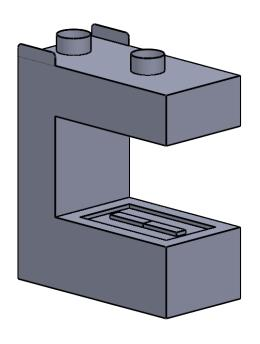
FLUE AND AIR INTAKE SIZES ARE SUBJECT TO CHANGE

DEPENDING ON VENT RUN.









C320PFC
Power COOL-Pack
24D Top Intake



EXAMPLE CONFIGURATION	UNLESS OTHERWISE SPECIFIED	DATE
MONTIGO COMMERCIAL FIREPLACES ARE CUSTOM BUILT FOR EACH PROJECT. THIS DRAWING IS FOR REFERENCE ONLY.	DIMENSIONS ARE IN INCHES TOLERANCES: FRACTIONAL ± 1/8"	15/10/2020



FLUE AND AIR INTAKE SIZES ARE SUBJECT TO CHANGE

DEPENDING ON VENT RUN.