

C320PFC
Power COOL-Pack
30D Bottom Intake

PRELIMINARY DRAWING ONLY

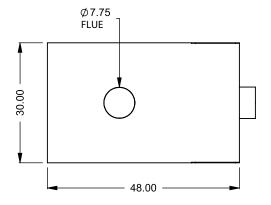
| EXAMPLE CONFIGURATION  | UNLESS OTHERWISE SPECIFIED                             | DATE       |
|--|--|------------|
| MONTIGO COMMERCIAL FIREPLACES ARE CUSTOM<br>BUILT FOR EACH PROJECT. THIS DRAWING IS FOR<br>REFERENCE ONLY. | DIMENSIONS ARE IN INCHES TOLERANCES: FRACTIONAL ± 1/8" | 15/10/2020 |

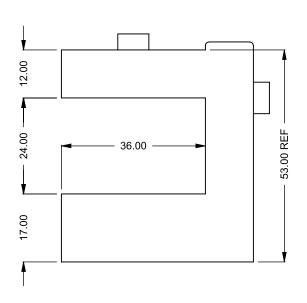
the art of fireplaces

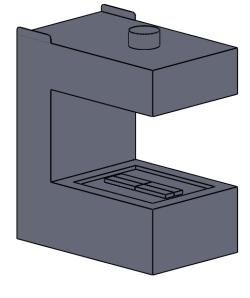
www.montigo.com

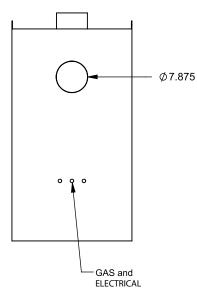
FLUE AND AIR INTAKE SIZES ARE SUBJECT TO CHANGE

DEPENDING ON VENT RUN.









C320PFC
Power COOL-Pack
30D Rear Intake

PRELIMINARY DRAWING ONLY

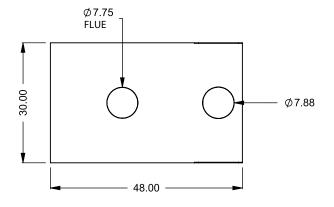
| EXAMPLE CONFIGURATION  | UNLESS OTHERWISE SPECIFIED                             | DATE       |
|--|--|------------|
| MONTIGO COMMERCIAL FIREPLACES ARE CUSTOM<br>BUILT FOR EACH PROJECT. THIS DRAWING IS FOR<br>REFERENCE ONLY. | DIMENSIONS ARE IN INCHES TOLERANCES: FRACTIONAL ± 1/8" | 15/10/2020 |


the art of fireplaces

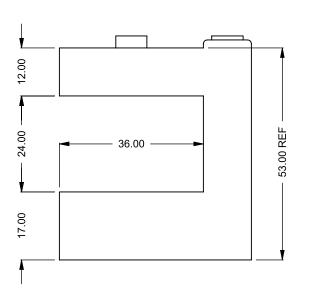
www.montigo.com

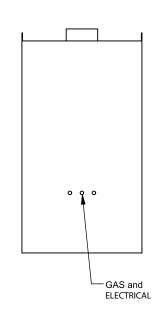
FLUE AND AIR INTAKE SIZES ARE SUBJECT TO CHANGE

DEPENDING ON VENT RUN.









C320PFC
Power COOL-Pack
30D Top Intake



| EXAMPLE CONFIGURATION  | UNLESS OTHERWISE SPECIFIED                             | DATE       |
|--|--|------------|
| MONTIGO COMMERCIAL FIREPLACES ARE CUSTOM<br>BUILT FOR EACH PROJECT. THIS DRAWING IS FOR<br>REFERENCE ONLY. | DIMENSIONS ARE IN INCHES TOLERANCES: FRACTIONAL ± 1/8" | 15/10/2020 |

the art of fireplaces

www.montigo.com

FLUE AND AIR INTAKE SIZES ARE SUBJECT TO CHANGE

DEPENDING ON VENT RUN.